The following indicators are discussed at and agreed by and reported through the DAP and subsequently by exception to the Safer Barnsley Performance Assurance Group and Board.

Key sources are:

- 1. IDAS domestic abuse support service.
- 2. Cranstoun perpetrator support service.
- 3. Barnsley Sexual Violence and Rape Crisis Service.
- 4. South Yorkshire Police.

1.IDAS: Domestic abuse service

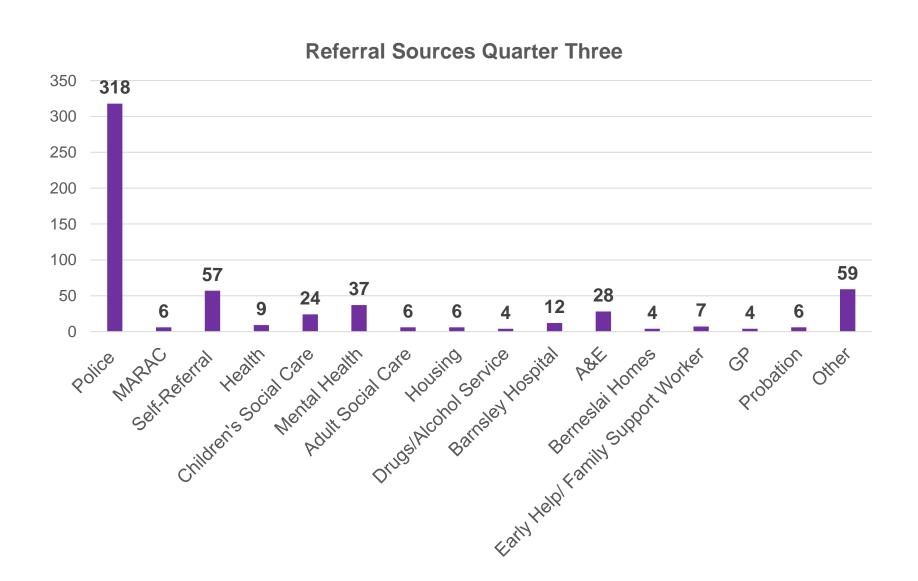
	Polarity	Target 23/24	Q1 (23/24)	Q2 (23/24)	Q3 (23/24)	Direction of travel
% of repeat domestic abuse cases submitted to MARAC The recommended <u>Safelives</u> range is 28%-40%	-	28-40%	26%	28%	30%	
Throughput - Women in Barnsley's Women Only Refuge Note: The refuge consists of eight self-contained units and typically receives ten referrals per month. They're able to accommodate roughly one client in every three referrals.		8	8	12	9	
No. Individuals referred to community services	1	1,000	500	523	448	-
No. Individuals supported by community services Note: The maximum number of individuals community services could support over a quarter is 188.	1	752	270	255	263	

1. IDAS: Domestic abuse service

	Polarity	Target 23/24	Q1 (23/24)	Q2 (23/24)	Q3 (23/24)	Direction of travel
No. Referrals made to Childrens Social Care by IDAS	1	TBC	14	7	6	-
No. Referrals made to Adults Social Care by IDAS	1	ТВС	7	2	1	-
No. Referrals from Childrens Social Care to IDAS	1	*	40	31	24	-
No. Referrals from Adults Social Care to IDAS	1	*	6	6	6	

^{*} Targets for these will be set by Childrens and Adults Social Care.

1. IDAS: Domestic abuse service



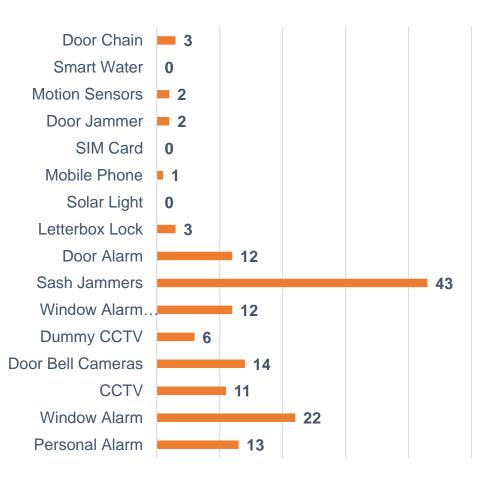
1. IDAS: Domestic abuse service



The service has provided 143 target hardening items to 33 individuals in Quarter Three.

IDAS have a contract with a service to fit target hardening items and repairs to make people's homes more secure. If individuals supported by the service reside in Berneslai Homes properties, IDAS support fitting target hardening. IDAS also deliver target hardening stock to the Berneslai homes depot so they can fit the items as and when they receive a referral from IDAS.

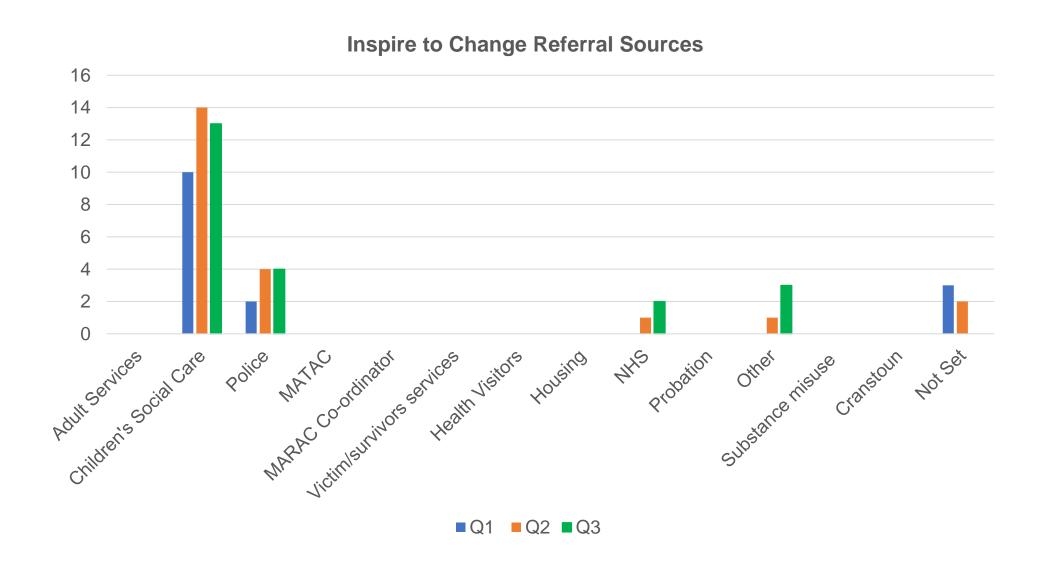
Target Hardening Items Provided in Quarter 3



2. Cranstoun: Perpetrator programme – Inspire to Change

	Polarity	Target 23/24	Q1 (23/24)	Q2 (23/24)	Q3 (23/24)	Direction of travel
No. Perpetrators who successfully completed the programme	1	See below.	6	5	8	
% Perpetrators who successfully completed the programme	1	50%	66%	61%	62%	

2. Cranstoun: Perpetrator programme – Inspire to Change

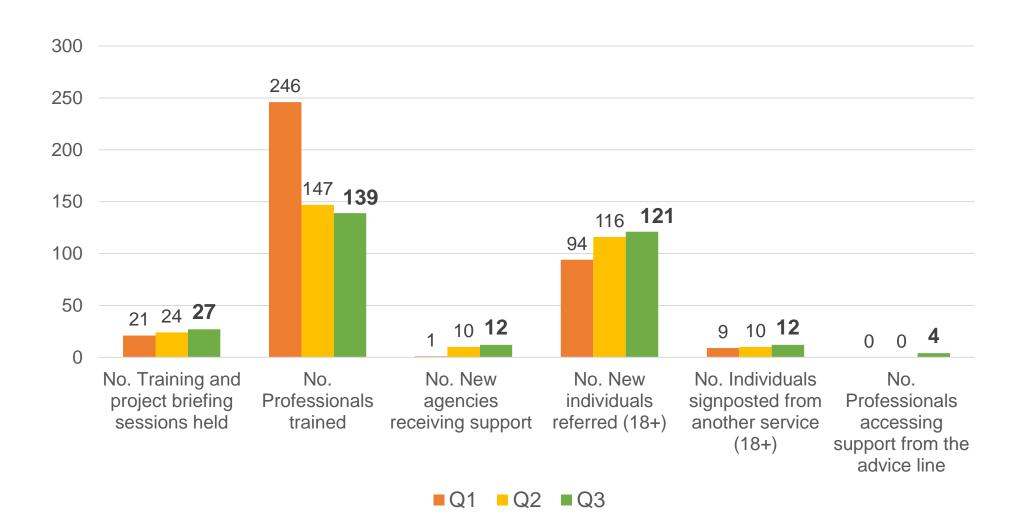


3. South Yorkshire Police

	Polarity	Target 23/24	Q1 (23/24)	Q2 (23/24)	Q3 (23/24)	Direction of travel
Total Domestic Abuse Incidents (includes crime and non-crime)	11	KPIs set to monitor frequency, volume and activity.	1,821	1,860	*	
Crime	11		1,158	1,127	*	
Non crime	11		663	733	*	
No. DVPNs/DVPOs granted	1		35	43	*	
No. DVPNs/DVPO breaches	•		5	6	*	
No. disclosures given – Clare's Law	1		38	28	*	

^{*} Information not currently available

4. BSARCS: Ask the Question



4. BSARCS: Ask the Question

	Polarity	Target 23/24	Q1 (23/24)	Q2 (23/24)	Q3 (23/24)	Direction of travel
Percentage of people who, having completed the training, feel more confident working with sexual harm in their professional role		100%	100%	100%	99%	-
Percentage of attendees who feel more confident asking the question about experiences of sexual harm		100%	100%	100%	100%	
Percentage of attendees who understand their safeguarding responsibilities when hearing a disclosure of sexual harm		100%	100%	100%	100%	

Exceptions

A number of indicators are on red showing a negative direction of travel, but exceptions are only reported where it is felt the Safer Board needs to be aware.

- Although there has been a slight increase in the percent of repeat domestic abuse cases submitted to MARAC this quarter (30% in quarter three). This remains towards the lower end of the Safelives recommended range of 28-40%.
- The number of professionals training for Ask the Question reduced. This is because initially
 awareness raising training was delivered to multi-agency groups. The service is now offering single
 service training to ensure individual agencies are ready to Ask the Question and provide data. This
 means there is no reduction in the amount of training but in the numbers of staff accessing it
 which is fully expected.
- The number of referrals made to Adults and Children's Social Care from IDAS decreased slightly. As did the number of referrals from Children's Social Care to IDAS. The Safe and Together training programme may help with this.